# DENVERID WALL



DENVER ID WALL







# WALL DENVER ID

The Denver iD: Wall combines a cohesive family aesthetic with an unrivalled system performance - perfect for creating the ideal design-inspired landscape.

Featuring a patented Transition Zone the Denver iD: Wall offers improved visual comfort and lower perceived glare; perfect for the unique requirements of pedestrian-friendly amenity spaces.

technologies, smart controls integration and class-leading optical performance the new Denver iD:
Wall truly brings together form and a feature rich luminaire system.

The Denver iD: Family consists of Pole, Wall and Bollard luminaires, offering the complete solution to your next outdoor environment.

For over 125 years Holophane has enjoyed an enviable reputation throughout the world for expertise, quality and innovation in Lighting. From the earliest days, when the company pioneered its famous glass refractor, the Holophane name has been ever present as a leader in the field of luminaire and lighting design. **Denver iD: Wall** is a continuation of this proud tradition and builds on our heritage of designing luminaires with exceptional optical performance and thermal management which fused together deliver a solution that is future-proof and fully serviceable.

### Applications

- Amenity Areas
- Campuse
- Retail Parks
- Car Parks
- Offices
- Walkways
- Perimeter areas

# Overview

- Available with lumen ranges from 700 to 4,000 (delivered lumens).
- 5 optimised optical distributions suitable for a variety of environments.
- 2700K, 3000K & 4000K options available.
- CRI > 70
- Available with integrated control and emergency options (c.300 lm in emergency mode).
- Ease of installation via modular design.
- Spacings of 15m to 20m at 3m mounting height with 5 lux average.

# TM66 CEAM-Make Rating

Preliminary Rating: 2.6 (Excellent circularity).

### Approvals

C€ FR

Complies with EN60598
IP65 and IK10
-20°C to +45°C









For further information please visit the Holophane website www.holophane.co.uk

# AN ENVIABLE REPUTATION THROUGHOUT THE WORLD



When Holophane was founded in 1896 in London, headed by Pelham Trotter, it marked the start of an incredible history that has now seen Holophane become a global business revered throughout the world for its expertise, quality, innovation and excellence in lighting.

Holophane's first product was the famous patented globe in 'white' or 'rose crystal' that sold for around 2 shilling (10p). Today, Holophane continues this proud tradition with our values deeply rooted in the dedication to creating luminaires, with exceptional lighting performance, innovative patented technologies, and delivering added customer value beyond illumination.

# What does it mean for our customers?

# A Trusted & Reliable UK Manufacturer

From Royalty all the way to small residential projects, Holophane has been a trusted manufacturer over the decades for all manner of projects. You can be sure you are in good hands and can rely on the collective knowledge and expertise we have gathered since our inception in 1896.

# **Development of Innovative Products**

As part of our design philosophy, Holophane are always trying to push boundaries in the development of unique product innovations. As such many of our luminaires hold UK and International design patents.



# **Products That Deliver Added Value**

In today's world, sustainability and added value are becoming increasingly important. As such our products and solutions go further than just lighting. Many of our innovations include integrated smart connected solutions to help customers achieve further energy savings and can also enable remote monitoring.

# **Delivering excellent customer service**

Over our 125-year history we have always been committed to delivering the best service to our customers and supporting in a myriad of ways to ensure the best possible outcomes. This goes as far as offering a free lighting design service to one-off products/solutions to meet customers unique needs.



# PRODUCT FEATURES

# WALL DENVER ID

# **Class Leading** Performance •

**Denver iD: Wall** features the very latest LED technologies and bespoke individual PMMA optical lenses. These have been optimised to provide the best spacings possible on lighting schemes whilst ensuring low-energy consumption.





0% ULOR



# 2-part housing

Denver iD: Wall is constructed in two parts consisting of the Front casting combined with the LED module and back box. This design makes installation easy but also ensures easy maintenance for driver or emergency battery changes.

Cable entry and termination is via 2 x 20mm IP65 membrane cable glands.

# Connected

Denver iD: Wall is ZD4i compatible when specified with the 4-pin Zhaga socket options (TZ01) enabling a future proof luminaire that can be used in conjunction with Controlux Air or a expanding ecosystem of third party devices and sensors.

# Easily maintainable -

**Denver iD: Wall** has an easily removable and replaceable LED module. This enables at anytime for the module to be replaced in case of unlikely failures or upgraded.

This helps to extend the overall system life and sustainability of the luminaire.



# **TRANSITION** ZONE

# **Patented Transition Glare** •

An intermediary zone between the 'bright LEDs' and dark night sky. Individual LEDs can often give a pixelation effect and be uncomfortable to the observer. The Transition Zone's angled white surface helps give the effect of a large lit area/light source and thus creating a smoother lit effect.

This is important, especially in pedestrian-friendly amenity spaces, to stop LED dazzle and create a more visually comfortable environment.

# **Patented Transition Zone - Performance**

The patented Transition Zone's angled white surface helps to further reflect/ control high angle light in a more precise way that may otherwise have been wasted in a luminaire not using a transition zone.

# TRANSITI

# **Hydrophilic Properties**

The glass in Denver iD: Pole has hydrophilic properties which attracts water particles. However, there are benefits for outdoor luminaires.

Hydrophilic glass encourages water droplets to combine together to 'sheet' and run of the surface easily, minimizing the effect on emitted light. Conversely, whilst Hydrophobic glass encourages beading of water on the surface, it does not encourage water particles to combine and run off. This can effect overall light output negatively.

# **High Transparency Glass**

The glass used in Denver iD: Pole is over 99% transparent ensuring that no light output is compromised. Additionally, this means that less light emitted at higher angles is not wasted and thus improves overall performance of the luminaire.

# **Recessed LEDs**

The LED boards in Denver iD: Pole are recessed into the LED module. This helps to prevent unnecessary up light.

# **THERMAL MANAGEMENT**

The reliability and performance of an LED luminaire is dependent on a combination of factors. Keeping the temperature of the drivers, LEDs and electronic components as low as possible is critical to maintaining the luminaire's efficiency.

One of Holophane's key luminaire design principles ensures that **Denver iD: Wall** utilises all three heat transfer principles of conduction, convection and radiation.



# Conduction

Taking heat away from electronic components, LEDs and drivers.

Denver iD: Wall's driver and LEDs are mounted directly to the LM6 Aluminium to promote efficient transfer of heat.



# Convection

From luminaire heat sink chassis and LED module to ambient air.

Denver iD: Wall's driver and LEDs are mounted separately to avoid compound heating of components. In addition there is a protective thermal membrane between the LED module and gear housing.



Surface finish and form designed to maximise heat radiation.

Denver iD: Wall's large flat surface area helps to promote cooling through radiation.



# **INSTALLATION AND MAINTENANCE**

# **SPECIFICATION**

# Installation

Denver iD: Wall offers numerous ways of mounting the luminaire. This can be done either directly with the standard product or with a range of back boxes for uneven wall surfaces (dependent on option choice).

# **Maintainability**

In the unlikely situation when an LED module has become damaged or prematurely failed the LED module can be easily removed and replaced in situ.

Additionally, drivers and emergency batteries are easily accessed via the gear compartment.

# **Upgradability**

As LED technology ever improves and LEDs become more efficient the LED modules also have the ability to be upgraded in situ. This enables the luminaire to be future proof and can take advantage of any performance gains.

# Sustainability

With the ability to replace major components the **Denver iD: Wall** ensures a longer more sustainable luminaire system life.

At the end-of life the majority of the components can be recycled via recycling centres such as Lumicom.





Standard



Back Box



Deep PIR Back Box .PIR0 or .PIR1



Deep PIR Back Box with multiple cable entry PIRO/ PIR1 + R

# **Specification**

Holophane Denver iD: Wall consists of a 2-part body and a removable LED module manufactured from LM6 marine grade die-cast aluminium with integrated thermal management properties. The LED module optical arrangement consists of LEDs with individual PMMA optical lenses surrounded by a patented white Transition Zone to reduce perceived glare. This is sealed behind hightransparency 'hydrophilic' glass. Both luminaire body and LED module are sealed to IP65 and rated IK10. Drivers and LED are mounted separately from each other to promote low operating temperatures and long system life. Mounting of the luminaire is facilitated by mounting the back casting of luminaire to suitable surface. Cable entry and termination to the luminaire is a via an 2 x IP65 20mm cable gland. Access to the luminaire is via 2 x nuts.

3000K or warmer must be selected for IDA dark sky certification.

**Light Distributions** 

Symmetric (.SY)

# **Features and benefits**

### **Exceptional Performance**

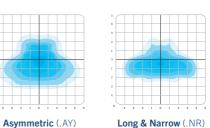
- Lumen packages from 700 4,000 lumens with efficacies of up to 130 lumens per Watt.
- 5 optimised optical distributions (Symmetric, Asymmetric, Long & Narrow and High Beam Long & Narrow) delivered by quality LEDs with individual lenses behind a high-transparency hydrophilic glass cover.
- Patented Transition Zone helps to achieve improved visual comfort and lower perceived glare.

### **Easy Installation & Maintenance**


- 2-part body construction ensures ease of installation of the luminaire to a suitable surface.
- A removable/upgradeable LED module and easy access to gear compartment ensures that key components can be removed and replaced if required.

### **Fully Controllable**

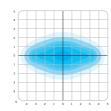
- Integrated ZD4i compatibility via the TZ01 option. Compatibility with a range of 3rd party photocells, devices and sensors.
- Integrated 1hr & 3hr emergency options.
- · Compatible with Controlux Air.
- · Developed with fully integrated presence detectors.



Long & Narrow (.NR)



Forward Throw (.FW)



**High Beam Long** & Narrow (.HN)

# MAINTENANCE

# SPECIFICATION

12 13

# **CONTROLS**

# **Integrated Presence Sensors**

Denver iD: Wall is available with a range of integrated controls and PIR options to suit project requirements. This ranges from simple on/off switching to dimming. All PIRs require an additional Back-Box which is included within the option.

### **PLO Option**

Integrated PIR, suitable from 4.5m up to 9m. Switches off after 10 minutes of inactivity.

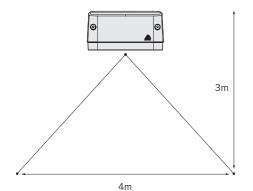
### PL1 Option

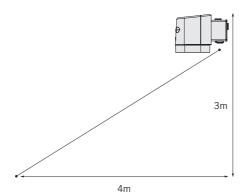
Integrated PIR, suitable from 4.5m up to 9m. Dims to 30% after 10 minutes of inactivity - switches off after further 10 minutes.

# PL2 Option

Groupable PIR (within 4m range), suitable up to 4m. Dims to 30% after 10 minutes of inactivity - switches off after further 10 minutes.







# CONTROLS



The **ZD4i** architecture provides a future-proof foundation that enables users to build on whenever their site/project is ready to opt into new advances in technology. It is designed to work with industry-recognised, future proof drivers and sensors that have the potential to increase energy efficiency. By having **Denver** iD ZD4i ready customers can upgrade/adjust the controllability of their lighting and gather valuable data whenever they are ready.



# **Increased Energy Savings**

Sensors and devices can be used to optimise luminaires to give greater energy savings and provide light only when it is required.

# **Flexibility**

The ZD4i architecture enables the interchanging and upgrading of sensor and device options should and when the end-user pleases.

### **Future Proof**

End-users have access to an ever expanding eco-system of devices and sensors through 3rd-party suppliers. The ZD4i architecture is an industry recognised platform.

the operation of its luminaires with third party devices.

Note: Please ensure that the selected IoT device is compatible and suitable for the respective luminaire.

All installation should be completed in compliance with the respective devices installation instructions (and limitations). Holophane cannot be held responsible for

IOT.TZ.EAS For use with TZ01

IOT.TZ.CA

For use with TZ01

CONTROLUX AIR is a wireless technology that offers intelligent lighting with reductions in energy consumption of up to 80%. It optimises energy savings thanks to the individual control of light sources. It controls, monitors and manages street lighting, reporting consumptions, operating hours or system faults.



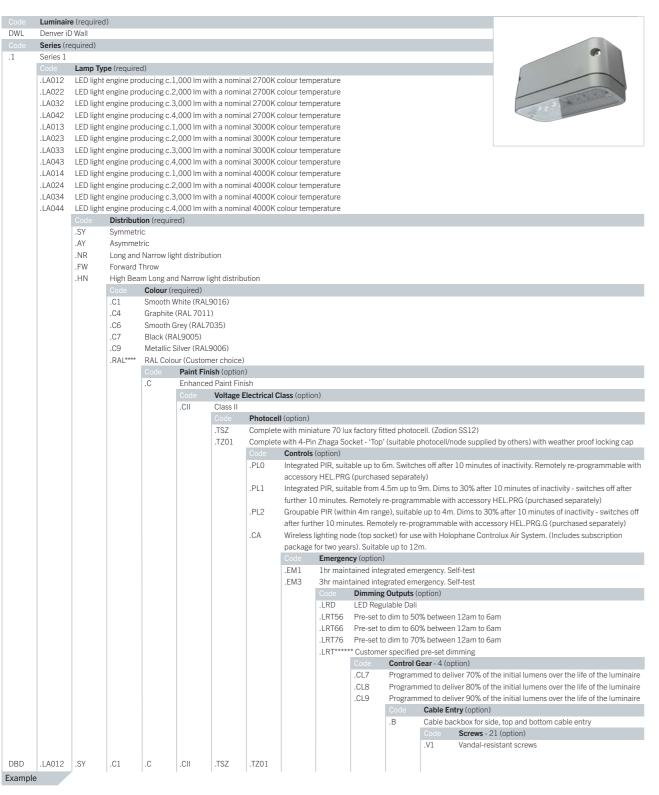




IOT.TZ.TSZC For use with TZ01

EasyAir SNO110 is ideally suited for outdoor applications and is intended for individual pole control and configuration. It automatically connects to the Global Navigation Satellite System (GNSS) to obtain date and time information in real time. On/off switching as well as a 5-step DynaDimmer scheduling based on date and time can be configured using Bluetooth communication. Therefore, this device can easily replace a photocell or LineSwitch-based control mechanism.





 $\textbf{Note:} \ \mathsf{TSZ} \ \mathsf{not} \ \mathsf{compatible} \ \mathsf{with} \ \mathsf{TZ01/PIR0/PIR1}.$ 

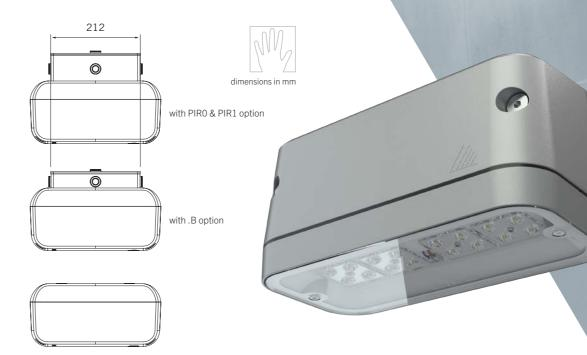
# accessories

16

DWL.VK Vandal Key
DWL.FLS Front Light Shield
DWL.BB Back box
DWL.PM Pole mount adapter

Note: The specifications of the Holophane luminaire, all descriptions, illustrations, drawings and specifications in the Holophane catalogue and website represent only general particulars of the goods to which they apply and shall not form part of any contract. The company reserves the right to change specifications at its discretion without prior notification or public announcement.

# DIMENSIONS & PERFORMANCE



187

with .B option

### Typical luminaire performance

309

157

0

	Configuration	Delivered Lumens	Circuit Power (W)	Driver output current (mA)	Luminaire total no. of LEDs	Luminain Efficacy (Ilm/W)
	DWL.LA01X	c.1,000	7	200	8	127
	DWL.LA02X	c.1,500	12	360	8	135
	DWL.LA03X	c.2,500	18	650	8	137
	DWL.LA04X	c.4,000	25	475	16	153

0

Lumen data is considered to be representative of the configuration shown, and may vary, with a tolerance on flux of +/- 7% (typical of LED manufacturers data) and luminaire power of +/- 5%.

### Weight

DWL 6.5 kg

214

With .B, .PIR0 or .PIR1 option

17







Holophane Europe Limited Bond Avenue, Bletchley, Milton Keynes MK1 1JG United Kingdom Telephone: +44 (0)1908 649292 E-mail: info@holophane.co.uk

www.holophane.co.uk







