<page-header>

Lundbergdesign



ARCHITECTURAL OUTDOOR LIGHT


applique bollard

464




bollard

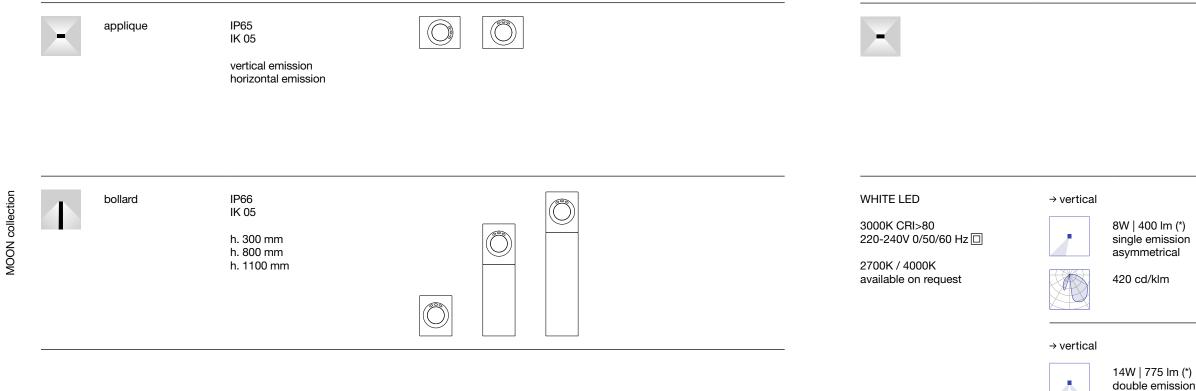
Family of bollards and wall lights characterized by an essential but evocative form, for a product that decorates discretely: a circular element, shining like the moon, is visible once the fitting is switched on, creating a particular three-dimensional effect of lighting. In the wall light version, available with horizontal and vertical emission, the light draws portions of the moon on surfaces. All that by the absence of visible screws and the wall mount concealed in the body of this device.



applique



468 collection





bollard

WHITE LED

applique

h. 300 mm h. 800 mm h. 1100 mm


→ h. 300 mm

details

standard

finishes

Extruded aluminium alloy body. Die-cast ring and base made of aluminium alloy with very low copper content. No visible screws and completely concealed wall attachment. The product is subjected to galvanic anodizing treatment divided into distinct phases: mechanical satin finishing, surface degreasing, anodic oxidation and finally fixing. Subsequently the product is painted by performing a double pass in-line process, which allows you to generate a single thick protective layer which then generates barrier against atmospheric agents and UV rays. This allows to achieve corrosion resistance performance in salt spray. Pre-treatment with atmospheric pressure plasma is carried out on the surface before gluing of the diffuser on Platek products.







→ horizontal



8W | 400 lm (*) single emission asymmetrical

420 cd/klm

→ horizontal

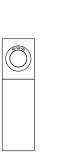


14W | 775 lm (*) double emission asymmetrical



320 cd/klm





→ h. 800 mm



A

8W | 400 lm (*) single emission asymmetrical

420 cd/klm

→h. 800 mm



14W | 775 lm (*) double emission asymmetrical

320 cd/klm

→ h. 1100 mm



8W | 400 lm (*) single emission asymmetrical

420 cd/klm

→ h. 1100 mm 14W | 775 lm (*)

double emission asymmetrical

320 cd/klm