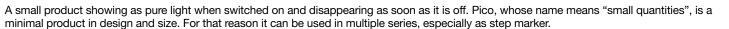
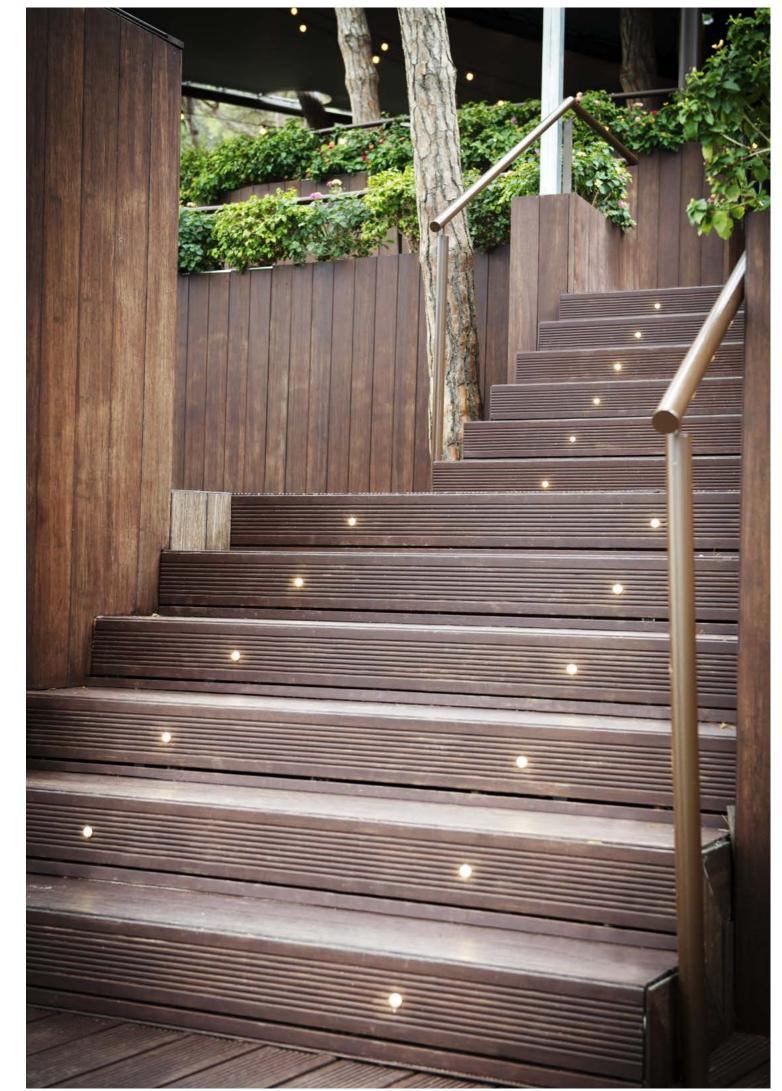
ARCHITECTURAL OUTDOOR LIGHTING


## walk over wall recessed ceiling recessed










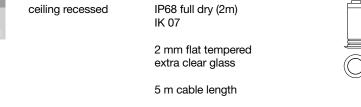


downlight



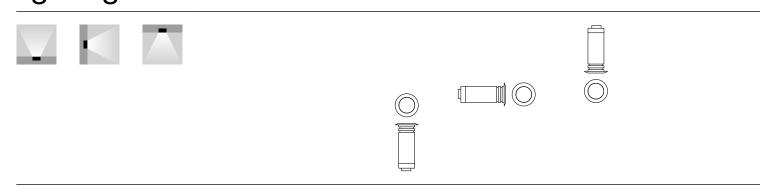
wall recessed / walk over

## collection walk over IP68 full dry (2m) IK 07 500 kg 2 mm flat tempered extra clear glass 5 m cable length ø 21 x h. 44 mm IP68 full dry (2m) wall recessed IK 07 2 mm flat tempered extra clear glass 5 m cable length ø 21 x h. 44 mm



ø 21 x h. 44 mm fixing hole ø 17 mm

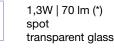
## lighting data



WHITE LED 3000K CRI>80 12V DC 🕸

2700K /4000K available on request

(\*) Real Data



5825 cd/klm



1000 cd/klm

transparent glass

1,3W | 55 lm (\*)

## details

AISI 316 stainless steel body. No visible screws, fixing with o-ring. IP68 protection rating with Full Dry system which avoids condensing inside the product. Installation cast in concrete with a 20-30 cm gravel drainage bed. Outer casing and connector to be ordered separately. External power supply with 12V DC constant current transformer, to be wired in parallel. Only an IP68 connection to the power supply can guarantee the same protection to the appliance. Pre-treatment with atmospheric pressure plasma is carried out on the surface before gluing of the diffuser on Platek



141